romi by Arisman Arisman

Submission date: 27-Jan-2023 11:27PM (UTC-0500) Submission ID: 1996450216 File name: admin,_ROMI_MARDELA_1.doc (465.5K) Word count: 3628 Character count: 19115



Romi Mardela¹, Roma Irawan², Anak Agung Ngurah Putra Laksana³, Yurmianna Marlina⁴, Ridwan Ependi⁵ Universitas Negeri Padang^{1,2,3,4} Iniversitas Pendidikan Ganesha²

mardela@fik.unp.ac.id

Abstract

Based on the needs analysis carried out using the observation need analysis, it was found that the respondents answered with a very high level of need. Therefor this study aimed to develop a test instrument for counting push up and sit up test in one tool that is digitally integrated. The test tool was developed using the Arduino program with an ultrasonic sensor system and displays the counting results of push-up and sit-up test via the LCD. Content validity is used to test the instrument by using professional judment and involving experts in media, sport test and measurement, liguists, and physical conditioning Then for the small group test of student to push up 110 (boys and girls) and sit up 124 (boys and girls). Data analysis to test se validity of the expert group using percentages, and test the sample group using the product moment correlation formula. The results of the data obtained from the validity test of the tool expert group to measure the ability to push up and sit up were declared feasible. Then, a small group of push-up was stated valid (rcount 0.991 > rtable 0.195) and sit-up also declared valid (rcount 0.866 > rtable 0.147). This study still has weaknesses, especially in the limited number of samples and the quality of movement cannot be controlled through tools, therefore future researchers can increase the number of samples and including other components to assess movement quality.

Keywords: Measuring Instrument; Push Up; Ultrasonic Sensor; Arduino; Digital; and Manual

 Submitted
 : 11th of January 2023

 Accepted
 : 27th of January 2023

 Published
 : 28th of January 2021

 Correspondence Author: Romi Mardela, Universitas Negeri Padang, Indonesia.

 E-Mail: mardela@fik.unp.ac.id

DOI http://dx.doi.org/10.31851/hon.v6i1.10723

\odot \odot \odot

Jurnal Laman Olahraga Nusantara licensed under a Creative Commons Attribution-ShareAlike 4.0 International License

INTRODUCTION

Sport is one of the important and necessary activities in human life, because the sport itself is an activity or physical activity that is carried out regularly, repeatedly, intending to improve body/physical fitness (Alba et al., 2019). According to (Mardela, et al, 2019) stated that "Sport is an inherent part of human cultural heritage, sport also does not solely seek freshness but also to get **11 Halaman Olahraga Nusantara**

copyright@ Romi Mardela



Jendral A. Yani Street Lorong Gotong Royong 9/10 Ulu Palembang South Sumatera email jurnal: jurnalhon@univpgri-palembang.ac.id situs web: http://www.univpgri-palembang.ac.id NUSANTARA JURNAL JLAN KEOLAHRAGAAN



the highest appreciation to raise the dignity of the region or nation' Following the Law of the Republic of Indonesia Number 3 of 2005 concerning the National Sports System, which states that, "Sport is all systematic activities to encourage, foster, and develop physical, spiritual and social potential".

According to (Fauzal and Alnedral, 2019) "The development of sports has become a necessity to maintain and improve physical conditions in carrying out physical activities and achieving achievements". In the Law of the Republic of Indonesia Number 3 of 2005 concerning the National Sports System it is stated in Chapter 1 Article 1 Paragraph 13 that: "Achievement sports are sports that foster and develop athletes in a planned, tiered and sustainable manner through competition to achieve achievements with the support of sports science and technology. Yusuf, 2020) argues that "The success of the achievements displayed by an athlete in a competition is determined and influenced by the ability or potential of the athlete himself. Increasing achievement is also supported by various factors such as physical condition, technique, tactics, mentality, coaches, facilities and infrastructure, athlete status, nutrition, and mentality which are important aspects in efforts to achieve maximum achievement (Argantos, 2017). Furthermore, technology is also one of the driving factors in achieving achievement as stated (Prabowo, 2019) "Another factor that can affect achievement is existing technological advances". And everything can be obtained through a touch of technological developments in the field of sports that can be used by all sports players (Pratama et al., 2022).

Technology is also a means to make it easier for coaches or athletes to know their level of ability because in general physical conditions can be a strong basis for achieving achievements through the tools developed. Technological developments in the field of sports can also be a medium that can support sports measurement (Putra et al., 2020). Sports tests and measurements are also inseparable from the physical condition of athletes, and sports players, especially out there, have used and developed tools that can measure the physical condition



of athletes for achievement and the aspect of physical condition that is prepared is strength because strength is a major factor in almost all sports. This is because, if in a measurement using technology it can minimize the occurrence of errors (human errors) that are made when collecting data.

In sports, technology has an undoubtedly significant impact, including how the process of digitizing tools is one form of technological development in the field of sports. In the Big Indonesian Dictionary (KBBI) Digitalisation is the process of giving or using a digital system. Furthermore, according to Fuad in (Prabowo, 2019) "Digitalization is a process in which a product is mixed with various kinds of electronic components that have an energy source from electricity or other fuel energy that is formed from a circuit to create a new process but made easier by automation and programs that have been input from a software into a hardware ". (Nylen, 2015) states "One of the advantages of digitization is that digital products and services are not only efficient to use and easy to learn but also enrich the user experience, while the drawback is the programming process which is prone to errors if there are errors in its use". In addition, the digitalization process is also included in the development of technology-based science where the tools to be created cannot be separated from electronic circuits and developing technologies.

Tests that are carried out manually are not maximally able to provide objective results, this also happens because of the limitations of the tests that are still done manually. With the existence of a digital-based test kit, it will certainly facilitate the process of carrying out the test. Therefore it is necessary to create and develop a technology-based push-up test instrument. The developed tool uses software (software) using arduino and hardware (hardware) using ultrasonic sensors and other components that can be used as test instruments. Until now, there are many types of Arduino used. Ranging from simple to complete and already using ARM Cortex in the form of a PC (Ghunaifi, 2017). However, the most widely used is the Arduino Uno. Arduino is an open source microcontroller

Sp. 🕑

Romi Mardela, Roma Irawan, Anak Agung Ngurah Putra Laksana, Yurmianna Marlina, Ridwan Ependi, (2023)

Development of a Digital-Based Push Up and Sit Up Test Counter





or single board microcontroller derived from the wiring platform designed to facilitate the use of electronics in various fields (Crismondari, 2020). Arduino is an open source microcontroller that can be easily programmed, uninstalled and reprogrammed at any time if needed (Louis, 2016). Arduino Uno is equipped with a 16 Mhz oscillator, a USB port, a DC power jack, an ICSP header, and a reset button (Badamasi, 2014). Ultrasonic sensor is a sensor that converts physical quantities into electrical quantities, and vice versa. In general, ultrasonic sensors are used as radars to search for the presence of an object by estimating the distance of the wave from the object (Carullo and Parvis, 2001). Liquid crystal display (LCD) is a type of electronic display that is useful for displaying data in the form of letters or numbers. According to (Ahmad et al, 2015) in Prosisko Journal Vol. 2 No. 1 says the Arduino microcontroller board is a module that uses the ATmega328 microcontroller and uses a more sophisticated series, so it can be used to build electronic systems that are minimalist in size but reliable and fast. Various modules and the latest sensors can be installed on this board, complete with various satisfying demo codes. This tool is expected to help and facilitate the calculation of push-up tests to be carried out, both for learning measurement test courses and also for achieving local and international achievements in the future as well as the development of science and technology in the field of sports.

METHOD

This type of research is descriptive research, which aims to express something as it is. This research was conducted at several Silat Colleges in Padang City and also at Padang State University. The time of this research was carried out in the monthJune to July 2021. The target of this research is the martial arts athlete of Padang Citynamely athletes from the Setia Hati Terate College (JI. Dadok Tanggul Hitam), the Empat Banding Budi College (Padang City Cultural Park) and the Tangan Mas College (MTs Ti Batang Kabung) and students who are currently taking swimming courses. The sampling technique uses Accidental



Sampling, namely the sample used is the total number of athletes who were at the research location when conducting the research. This research instrument uses a Article Error (D) Article Error (D) for the tested by three experts, namely: Tool/Media Expert, Measurement Test and Physical Conditions

Instrument Tool Making

In the process of making tools consists of several processes, viz Tool Design The following is a tool design that has been designed to calculate push up and sit up tests. This tool consists of a proximity sensor to calculate every push-up and sit-up movement whose results will be displayed on the LCD.



Figure 1. Tool Mechanical Design

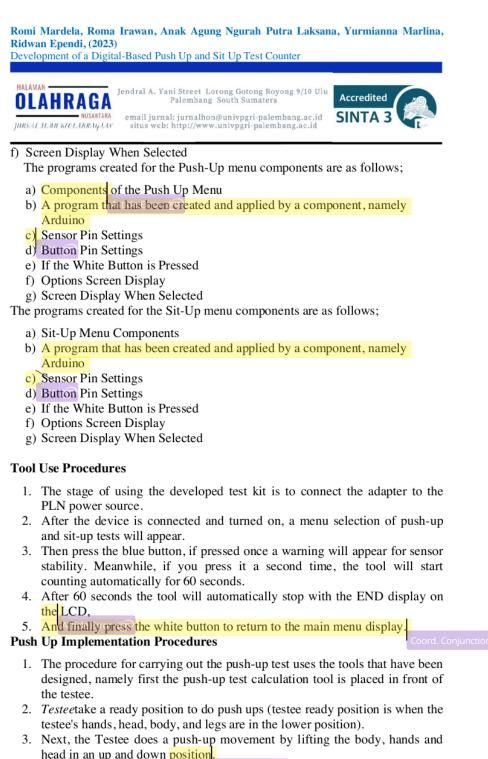
Component Provision

The following are the components contained in the push up and sit up test kits:

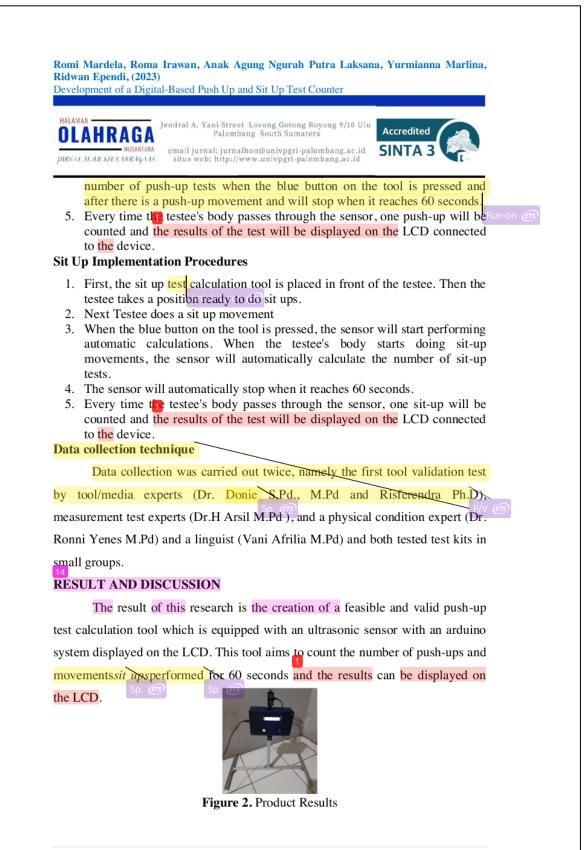
- 1. Displaysfunction to show the results of tests performed
- The electronic circuit box functions as a support as well as a framework for the push-up test measuring device.
- 3. Proximity sensor functions as a measuring instrument detection tool
- Tool Making

Arduino programs

- a) Menus That Are Created And Programmed For Digital Push Up, Sit Up Calculator Tools
- b) sensor pin settings
- c) button pin settings
- d) If the White Button is Pressed
- e) Options Screen Display



4. The sensor will start to do an automatic calculation when the testee's body starts doing the push-up movement, the sensor will automatically count the





Furthermore, a feasibility test was carried out on expert lecturers to determine the level of feasibility of the tools that had been made. And a small group test was carried out to determine the validity of the tool that had been made Based on the feasibility test of the tool with validation of three experts, the coord conjunction (B) following results were obtained;

		Table I. E	xpert Due Di	ligence	
1	Rated aspect	Earned Score	Max Score	Percentage %	Category
1	Tools/Media	44	50	88	Worthy
2	Measurement Test	40	40	100	Worthy
3	Physical condition	42	45	93.33	Worthy
	The results of the	e validity <mark>of th</mark>	e small grou	p test using a	digital-based

push-up counting tool, the results of the push-up ability in the small group test of 43 people, namely Rcount>Rtable, are declared valid;

Tab	le 2.	Validity F	Results
Test Results	Rx	y Rtable	Status
Digital	1	0.266	Valid
		Missing "."	ETS

Product Description

Development of a tool for calculating push-up and sit-up tests in the form of a tool used to measure push-up and sit-up abilities using measurement media in the form of ultrasonic sensors with an Arduino system that is very suitable for measuring push-up and sit-up abilities. This development product was developed to provide accurate results in the implementation of push ups and sit ups, and is expected to be used as a reference in increasing the push up and sit up abilities of athletes in the long term training process. This push up and sit up test tool is formed using an aluminum frame formed with legs as the support for the box. Then on the frame there is also a box (box) containing the Arduino program that runs the work process of the tool as well as the LCD as the main screen which is small in shape which is capable of displaying the number of push up and sit up and sit up



tests carried out, also displays the running time automatically for 60 seconds. Furthermore, in this tool there are two sensors placed above the box and below the box on an aluminum frame with a distance of 15.5 cm, the distance between the top sensor to the floor is 50.5 cm, the sensor below to the floor is 28 cm and the distance between the tool and the testee is a maximum of 30 cm so that sensor can work as it should.

DISCUSSION

In sports, the endurance of arm muscle strength is needed because it can help a person to be able to do repetitive movements continuously. The endurance of arm muscle strength greatly determines whether or not the technique of hitting in martial arts such as the sport of pencak silat. So further research was carried out which led to a test kit that was able to calculate the endurance of arm muscle strength through the push up test (Arisman & Noviarini, 2021). Starting from tool validation and tool validation testing through small group tests (Okilanda, 2017).

From the results of the validation assessment with three expert lecturers, the digital-based push-up test calculation tool obtained the result that the tool was "Decent". When validating the tool, several comments were obtained that support further refinement of the tool, such as adding sensors that are able to detect the testee's movements so that the movements carried out are in accordance with the implementation rules (Nopianto et al., 2020). Then regarding the time setting in the tool so that it can be adjusted according to the desired time requirements so it's not based on just 60 seconds, it can be adjusted according to other needs. And lastly so that the tool can directly measure the validity and reliability of the tool through the movements made (Okilanda et al., 2021).

According to (Aziz, 2008) "Related to the suitability or accuracy of measurement between the measuring instrument and the object being measured; validity implies measuring what should be measured or the extent to which the measuring instrument describes the accuracy in measuring what should be measured (Ihsan et al., 2022) (Taufik et al., 2021). The way to measure validity is





by operationally defining the concept to be measured until a measuring instrument is composed, namely through the stages of testing, tabulating and statistical testing with the "Product Moment" correlation. In this study, the researcher used the first method, namely the method of testing the tool through a small group test of 43 people which was carried out with one try and the test result data were divided into digital and manual data.

From the calculation results using the existing formula, then the data results are matched using the first validity formula, then the results of the validity of the tool are obtained with the "Valid" category. In this study there are also several limitations, namely First, the tool must still use an electric power source, it is hoped that for further research it will be able to use batteries as the main resource or can also use a power bank. Second, the tool has not been able to detect the correct push-up movement so that inaccurate data can still occur. It is hoped that for further research a sensor can be added that can detect the correct push-up movement (Marta & Oktarifaldi, 2020).

CONCLUSION

Based on the results of data processing and analysis of the research data that has been carried out, it can be concluded that the validation of the three experts states that the tool is in the "Decent" category. Furthermore, the validation of the tool based on small group trials obtained data results in the "valid" category.With the results obtained on the tools made, this can be a guideline for better research in the future coupled with developments carried out by subsequent researchers.

REFERENCES

Alba, H. F., Mulyana, & Subarjah, H. (2019). Pengaruh model latihan weight training dan motivasi latihan terhadap body fat dan body mass index (BMI). *Jurnal Ilmu Keolahragaan*, 18(2), 112–119.

Arisman, A., & Noviarini, T. (2021). Tabata Workout dalam Meningkatkan Kebugaran Atlet Panahan. Halaman Olahraga Nusantara (Jurnal Ilmu Keolahragaan), 4(1), 12–22.





- Gusfa, G., & Ridwan, M. (2018).Kontribusi Daya Ledak Otot Tungkai Dan Kekuatan Otot Lengan Terhadap Kecepatan Renang Gaya Bebas 50 Meter Atlet Renang Tirta Kaluang Padang Jurnal Patriot, 160-166. https://doi.org/10.24036/patriot.v0i0.26
- Ihsan, N., Okilanda, A., Donie, D., Putra, D. D., Wanto, S., & Arisman, A. (2022). Practical Group Defense Exercise Design in Football Game for 13-Year-Old Students. *Teoriâ Ta Metodika Fizičnogo Vihovannâ*, 22(2), 194– 201. https://doi.org/10.17309/tmfv.2022.2.07
- Khaidir, F., & Aziz, I. (2020). Hubungan Kekuatan Otot Lengan dan Koordinasi Mata-Tangan dengan Ketepatan Servis. Jurnal Patriot, 2(1), 129-139. https://doi.org/10.24036/patriot.v2i1.580
- Mardela, R., Yendrizal, Y., & Yudi, A. (2019). "Modifikasi Permainan Olahraga Kriket Untuk Pemula". Jurnal Performa Olahraga, 4(2), 206-213. htps://doi.org/10.24036/jpo126019
- Marta, I. A., & Oktarifaldi, O. (2020). Koordinasi Mata-Kaki Dan Kelincahan Terhadap Kemampuan Dribbling Sepakbola. Jurnal Pendidikan Jasmani Dan Olahraga, 4(1), 1–14.
- Nopianto, W., El Cintami Lanos, M., & Arisman, A. (2020). The Effect of Mixed Inpact Aerobic Gymnam on The Improvement of Physical Fitness for High School. *JIPES*, 6(2), 55–61.
- Okilanda, A. (2017). Analisis Pembelajaran Gerak Keterampilan(Ardo Okilanda). 7, 31–41.
- Okilanda, A., Dlis, F., Humaid, H., Putra, D. D., Arisman, A., & Muslimin, M. (2021). Defense Warm-Up Exercise Material for 13-Age Athlete Using Video Technology in Covid-19 Era. *International Journal of Human Movement and Sports Sciences*, 9(4), 629–634. https://doi.org/10.13189/saj.2021.090404
- Pratama, R. R., Arisman, A., Marta, I. A., Okilanda, A., & Putra, D. D. (2022).
 Zig-Zag Run in Improving Basketball Dribbling Skills. *Halaman Olahraga Nusantara* (*HON*), 5(II), 405–413. https://doi.org/http://dx.doi.org/10.31851/hon.v5i2.7719
- Putra, D. D., Okilanda, A., Arisman, A., Lanos, M. E. C., Putri, S. A. R., Fajar, M., Lestari, H., & Wanto, S. (2020). Kupas Tuntas Penelitian Pengembangan Model Borg & Gall. *Wahana Dedikasi : Jurnal PkM Ilmu Kependidikan*, 3(1), 46. https://doi.org/10.31851/dedikasi.v3i1.5340
- Ramdani, M., Barlian, E., Irawadi, H., & Suwirman, S. (2020). KONDISI FISIK ATLET PENCAK SILAT. Jurnal Patriot, 2(4), 966-981.



https://doi.org/10.24036/patriot.v2i4.745

- Rizal, A. A., Hafidhurrifqi, H., & Mahmudi, S. (2018, April). "Ilmu pengetahuan dan teknologi dalam olahraga. In Prosiding Seminar Nasional Ilmu Keolahragaan". UNIPMA (Vol. 1, No. 1, pp. 127-131).
- Taufik, M. S., Solahuddin, S., Arisman, A., Ridlo, A. F., & Iskandar, T. (2021). Improve Learning Outcomes of Basketball Lay Up Shoot in Junior High School. *COMPETITOR: Jurnal Pendidikan Kepelatihan Olahraga*, 13(2), 154. https://doi.org/10.26858/cjpko.v13i2.19412

Undang-Undang Negara Republik Indonesia NO.3 (2005). *Pengembangan Ilmu Pengetahuan Dan Teknologi Keolahragaan*.

rom	ni	
ORIGINA	IALITY REPORT	
SIMILA	4% 11% 9% 4% student papers	5
PRIMAR	RY SOURCES	
1	jurnal.univpgri-palembang.ac.id	4%
2	Andika Prabowo, Nurul Ihsan, Eri Barlian, Wilda Welis. "Development of digital based vertical jump test instruments", Journal of Physics: Conference Series, 2020 Publication	2%
3	journal.unj.ac.id	1 %
4	I A Purbhadi, B Suhendro, D S Ayudya. "Design of Gamma Irradiator Simulator Category IV Using Arduino Mega's", Journal of Physics: Conference Series, 2020 Publication	1 %
5	Deny Budi hertanto, Rustam Asnawi, Faranita Surwi, Nurman Setiawan. "Prototype Development Of Distance Detection System Based On The Internet Of Things Using Esp 8266 Wifi Nodemcu Module", Journal of Physics: Conference Series, 2021 Publication	1 %

6	core.ac.uk Internet Source	1%
7	literature.academicjournal.io	<1%
8	digilib.unimed.ac.id	<1%
9	explore.openaire.eu	<1%
10	www.hrpub.org Internet Source	<1%
11	ojs.unimal.ac.id	<1%
12	Submitted to Universitas Pendidikan Ganesha Student Paper	<1%
13	Lalu Moh Yudha Isnaini, Sylvana Yaka Saputra, Yadi Imansyah, Muhammad Riyan Hidayatullah, Khaerul Anam. "The quality skill level of playing basketball young basketball player", Jurnal SPORTIF : Jurnal Penelitian Pembelajaran, 2022 Publication	<1%
14	lib.unnes.ac.id	<1%
15	lingcure.org Internet Source	<1%

16	Rahmad Hidayat, Muntiyono, Herawati, Salamatul Afiyah, Idah Wahidah, Sudarmanto. "Parking sensor design with automatic braking", AIP Publishing, 2022 Publication	<1%
17	Tono Sugihartono, Santun Sihombing, Anggi Wijaya Kusuma. "Evaluation Of Branch Achievement Development Of Wrestling, Weightlifting, and Athletic Koni Bengkulu Province", Kinestetik : Jurnal Ilmiah Pendidikan Jasmani, 2022 Publication	<1%
18	mafiadoc.com Internet Source	<1%
19	scitepress.org Internet Source	<1%
20	A Yunan, E Satria, D N Ilham, F Anugreni, K Khairuman, S Sandra. "Signal jammer reduces wireless fidelity network and global system in local environment", IOP Conference Series: Earth and Environmental Science, 2021 Publication	<1%

Exclude quotes	Off
Exclude bibliography	On

Exclude matches Off

romi

PAGE 1	
ETS,	Article Error You may need to use an article before this word. Consider using the article the .
ETS	Possessive You may need to use an apostrophe to show possession.
ETS	Article Error You may need to use an article before this word.
ETS)	Article Error You may need to remove this article.
ETS,	Sp. This word is misspelled. Use a dictionary or spellchecker when you proofread your work.
ETS	Article Error You may need to use an article before this word. Consider using the article the .
ETS	Missing "," You may need to place a comma after this word.
ETS	Sp. This word is misspelled. Use a dictionary or spellchecker when you proofread your work.
ETS,	P/V You have used the passive voice in this sentence. Depending upon what you wish to emphasize in the sentence, you may want to revise it using the active voice.
ETS	Sp. This word is misspelled. Use a dictionary or spellchecker when you proofread your work.
ETS	Sp. This word is misspelled. Use a dictionary or spellchecker when you proofread your work.
ETS,	Sp. This word is misspelled. Use a dictionary or spellchecker when you proofread your work.
ETS	Sp. This word is misspelled. Use a dictionary or spellchecker when you proofread your work.
PAGE 2	

PAGE 2



Run-on This sentence may be a run-on sentence. Proofread it to see if it contains too many independent clauses or contains independent clauses that have been combined without

conjunctions or punctuation. Look at the "Writer's Handbook" for advice about correcting run-on sentences.



Missing "," You may need to place a comma after this word.



P/V You have used the passive voice in this sentence. Depending upon what you wish to emphasize in the sentence, you may want to revise it using the active voice.

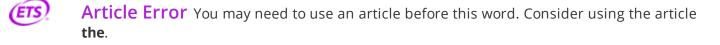


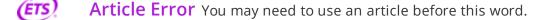
P/V You have used the passive voice in this sentence. Depending upon what you wish to emphasize in the sentence, you may want to revise it using the active voice.



Coord. Conjunction These sentences begin with coordinating conjunctions. Try to combine them with the sentences that precede them.

PAGE 3





Missing "," You may need to place a comma after this word.

Run-on This sentence may be a run-on sentence. Proofread it to see if it contains too many independent clauses or contains independent clauses that have been combined without conjunctions or punctuation. Look at the "Writer's Handbook" for advice about correcting run-on sentences.



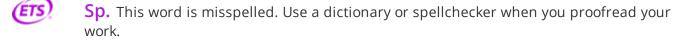
FTS

Missing "," You may need to place a comma after this word.

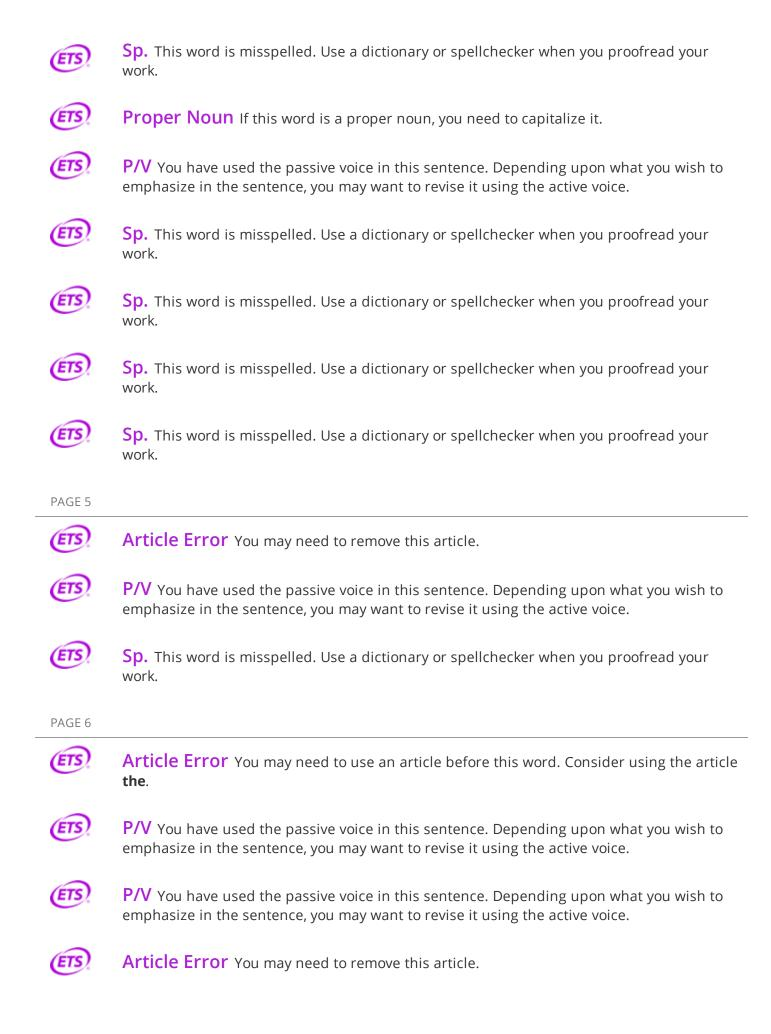
Sp. This word is misspelled. Use a dictionary or spellchecker when you proofread your work.

PAGE 4

Article Error You may need to use an article before this word. Consider using the article **the**.



Sp. This word is misspelled. Use a dictionary or spellchecker when you proofread your work.





Coord. Conjunction These sentences begin with coordinating conjunctions. Try to combine them with the sentences that precede them.



Article Error You may need to use an article before this word.

PAGE 7

Run-on This sentence may be a run-on sentence. Proofread it to see if it contains too many independent clauses or contains independent clauses that have been combined without conjunctions or punctuation. Look at the "Writer's Handbook" for advice about correcting run-on sentences.



Article Error You may need to use an article before this word.



Sp. This word is misspelled. Use a dictionary or spellchecker when you proofread your work.



P/V You have used the passive voice in this sentence. Depending upon what you wish to emphasize in the sentence, you may want to revise it using the active voice.



Sp. This word is misspelled. Use a dictionary or spellchecker when you proofread your work.

Sp. This word is misspelled. Use a dictionary or spellchecker when you proofread your work.

PAGE 8

ETS

Article Error You may need to use an article before this word. Consider using the article **the**.

Coord. Conjunction These sentences begin with coordinating conjunctions. Try to combine them with the sentences that precede them.

(ETS) Missing "," You may need to place a comma after this word.

Article Error You may need to use an article before this word. Consider using the article the.

Article Error You may need to use an article before this word.

Prep. You may be using the wrong preposition.



PAGE 9	
ETS.	Prep. You may be using the wrong preposition.
ETS	Prep. You may be using the wrong preposition.
(ETS)	Sp. This word is misspelled. Use a dictionary or spellchecker when you proofread your work.
ETS	Coord. Conjunction These sentences begin with coordinating conjunctions. Try to combine them with the sentences that precede them.
PAGE 10	
ETS	
	Missing "," You may need to place a comma after this word.
ETS	Missing "," You may need to place a comma after this word. Article Error You may need to use an article before this word.
ETS.	
ETS. ETS. PAGE 11	Article Error You may need to use an article before this word.